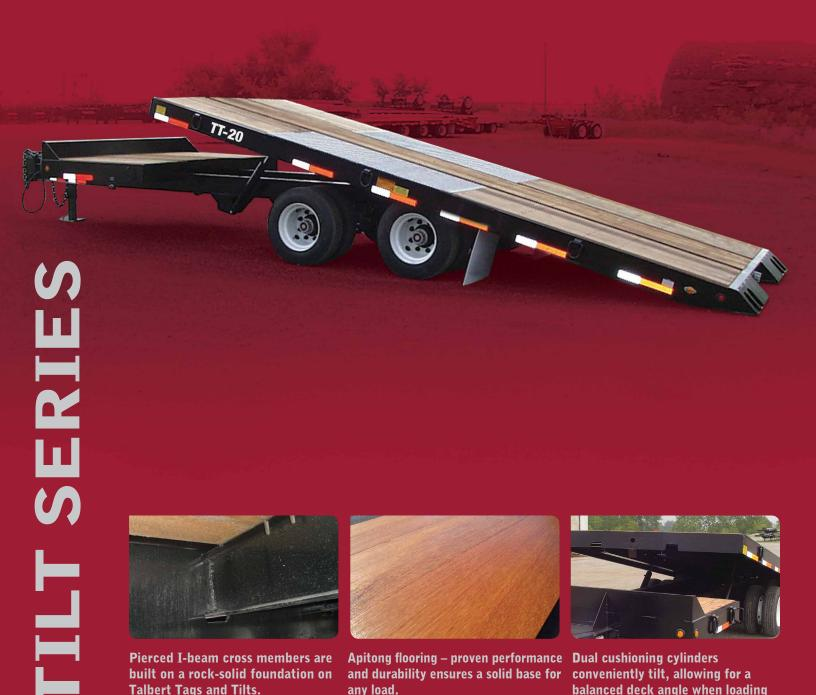
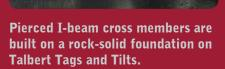
AUSTIN CARRY-ALL TAG-A-LONG SERIES



TT-10 / TT-20 / T3T-25





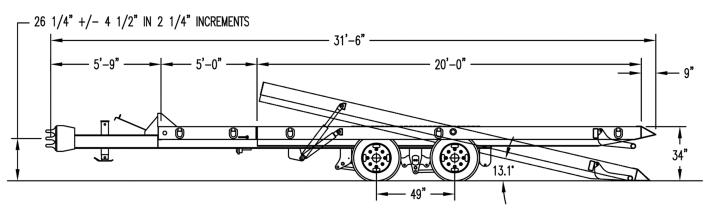


Apitong flooring - proven performance Dual cushioning cylinders and durability ensures a solid base for any load.



conveniently tilt, allowing for a balanced deck angle when loading or unloading equipment.

TT-10/TT-20



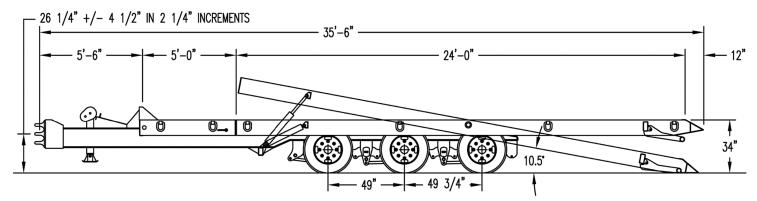
- 20,000 40,000 lb. Capacity
- Adjustable 3 in. Pintle Eye
- Safety Chains with Hooks
- 15,000 lb. Single-Speed Drop Leg
- Lockable Tool Box
- 8 in. Headboard
- 25 ft. 0 in. Deck (5 ft. 0 in. Stationary, 20 ft. 0 in. Tilt)
- 34 in. Loaded Deck Height

- Air Operated Deck Lock
- Dual Cushioning Cylinders
- Apitong Flooring
- Floor Plate Over Wheel Wells
- Tires: 215/75R17.5 (H)
- Wheels: Steel Disc Hub Piloted
- Air Brakes with 2S1M ABS
- Hutch Spring Suspension

- 5 Lash Rings on Each Side
- Knife Edge Rear Approach
- Retractable Rear Bumper
- Estimated Weight: TT-10: 7,740 lbs.
 - TT-20: 10,300 lbs.
- Valspar R-Cure 800 Red or Black Paint

Various Options Available Upon Request. Specifications Subject To Change Without Notice.

T3T-25



- 50,000 lb. Capacity
- Adjustable 3 in. Pintle Eye
- Safety Chains with Hooks
- 25,000 lb. Two-Speed Drop Leg
- Lockable Tool Box
- 8 in. Headboard
- 29 ft. 0 in. Deck (5 ft. 0 in. Stationary, 24 ft. 0 in. Tilt)
- 34 in. Loaded Deck Height
- Air Operated Deck Lock
- Dual Cushioning Cylinders
- Apitong Flooring
- Floor Plate over Wheel Wells
- Tires: 215/75R17.5 (H)
- Wheels: Steel Disc (Hub Piloted)

- Air Brakes with 2S1M ABS
- Hutch Spring Suspension
- 6 Lash Rings on Each Side
- Knife Edge Rear Approach
- Retractable Rear Bumper
- Estimated Weight: 14,100 lbs.
- Valspar R-Cure 800 Red or Black Paint

Various Options Available Upon Request. Specifications Subject To Change Without Notice.



Dealer: